KWU110-32

32 Inch Undermount Workstation Single Bowl Stainless Steel Kitchen Sink



Sink Dimensions

Overall Dimensions: 32" x 19" Bowl Dimensions: 30" x 16" Sink Depth: 10"

Features

- 16 Gauge Stainless Steel Construction
- Single Bowl Undermount Sink
- Required Minimum Cabinet Size: 36" Left to Right, 24" Front to Back
- Rear Off-Set Drain
- 3 1/2" Drain Opening
- NoiseDefend Undercoating and Sound Dampening Pads

Accessories Included

- Strainer ST-1
- Cover Cap STC-2
- Bottom Grid KBG-UN1-32
- Rolling Mat KRM-11BL
- Cutting board KCB-WS103BB
- Cut-Out Template
- Mounting Hardware

CODES/STANDARDS:

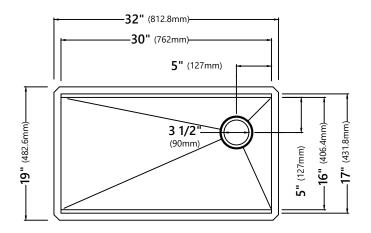
Product Certification cUPC (ASME A112.19.3/CSA B45.4)


NOTE: It is not recommended to install this sink with a negative reveal. Doing so will prohibit the use of any workstation accessories as they will not fit.

Warranty

Kraus Limited Lifetime Warranty see website for details







KPF-1610

Kräus SPECIFICATION SHEET

Single Handle Commercial Style Pull Down Kitchen Faucet

Faucet Dimensions Overall Height: 18" Spout Height: 6 3/8" Spout Reach: 8 3/4" Features Commercial Style Pull Down Faucet Metal Body ABS Sprayer • Lead Free Braided Nylon Waterway • 180° Swivel Spout • Flow Rate: 1.8 gpm (6.8L/min) @ 60 psi Dual Function Sprayhead - Spray/Stream Silicone Nozzles • 35mm Ceramic Cartridge • 26.5" Integrated Nylon Waterlines Dome Shaped Screen Washer • Quick Weight Quick Connect Sprayer Hose • 16" Hose Length • Connections 3/8" Compression • Max Deck Thickness: 1 1/2" • TPI of aerator in the Sprayer - M24*1 4 1/2" 10 3/4" (115mm) **Accessories Included** (274mm) Weight Hex Wrench **Available Finishes** Chrome Matte Black Stainless Steel • Stainless Steel/Chrome • Stainless Steel/Matte Black **18"** (456mm) 3 1/2' • Matte Black/Black Stainless (88mm) • Brushed Gold • Spot Free Antique Champagne Bronze • Spot Free Antique Champagne Bronze/Matte Black Ø17/8" 8 3/4" • Brushed Brass (48mm) (221mm) Brushed Brass/Matte Black 90 **6 3/8"** (162mm) (116mm) 1/2' CODES/STANDARDS: 56mm) 1/4 **Product Certification** 4 cUPC (ASME A112.18.1/CSA B125.1) NSF/ANSI Standard 61 and 372 certified by IAPMO Ø2 1/8" AB1953, EPA, MASS, FTC, DOE, CEC, ADA (54mm) (432mm) 22 3/4 (578mm) 2 NOTE: Some Kitchen Faucets that do not have a pull out or pull down sprayer may be connected to a 3/8" Compression portable dishwasher. Pull out and pull down faucets should never be connected to portable dishwashers because potential pressure fluctuations during washing cycles cause hose ruptures or leaks. Warranty Kraus Limited Lifetime Warranty see website for details

Kraus USA Plumbing LLC Customer Service 1.800.775.0703



ST-1 **Stainless Steel Kitchen Sink Strainer**

Strainer Dimensions Overall Dimensions: Ø4 1/2" x 3 3/4"

Features

- Premium Stainless Steel construction
- Fits Standard 3 1/2" or 4" Drain Opening • Open/Close Stopper Prevents Debris from
- Clogging Drain Pipe

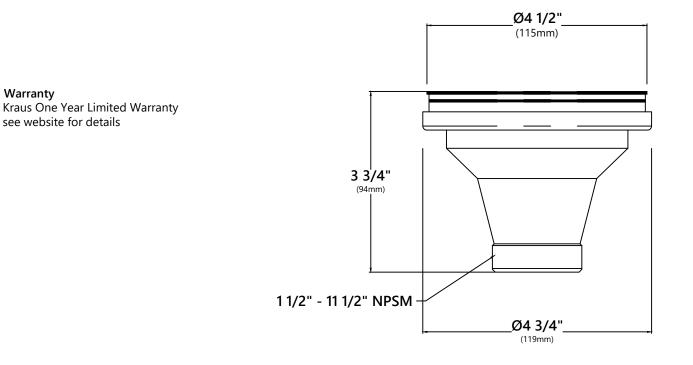
Available Finishes

Stainless Steel

Warranty

see website for details





Kraus USA Plumbing LLC Customer Service 1.800.775.0703



STC-2 Removable Decorative Drain Cover

Drain Cap Dimensions Overall Dimensions: Ø4 1/2" x 5/8"

Features

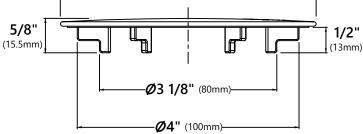
- Premium Stainless Steel Construction
- Fits Standard 3 1/2" Drain Opening
- Allows Water to Drain Easily When Installed
- Conceals Garbage Disposal and Waste Fittings for a Seamless Look
- Compatible with Standart Pro[™], Pax[™], Kore[™], Outlast Microshield[™] and Premier[™] Kitchen sinks

Available Finishes

- Stainless Steel
- PVD Gunmetal

Warranty







Features

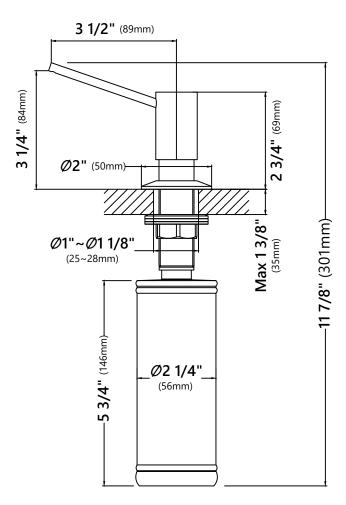
- Solid Brass Construction
- Self-Priming Pump
- Refillable from Above
- Holds up to 12 oz. of Liquid
- Minimum Hole Diameter 1 1/4"
- Max. Deck Thickness: 1 3/8"
- Spout Height: 3 1/4"
- Spout Reach: 3 1/2"

Available Finishes

- Chrome
- Stainless Steel
- Matte Black
- Brushed Brass
- Brushed Gold
- Spot Free Stainless Steel

Warranty







KCB-WS103 Cutting Board

Cutting Board Dimensions Overall Dimensions: 16 3/4" x 12" x 3/4"

Features

- Designed to Use Over the Sink and On the Counter
- Outer Groove Traps Liquids to Prevent Messy Counter
- BPA-free and FDA-approved

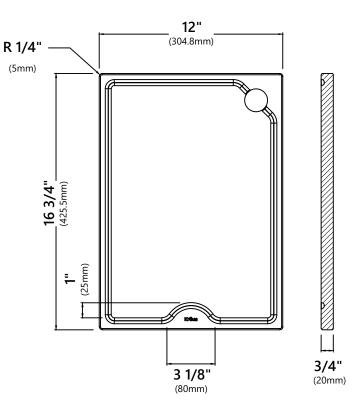
Available Finishes

- Bamboo
- Acacia
- Sapele



NOTE: Each piece may feature unique color variations

Warranty





KRM-11 Multipurpose Roll-Up Dish Drying Rack

Rolling Mat Dimensions

Overall Dimensions: 16 7/8" x 12" x 3/8"

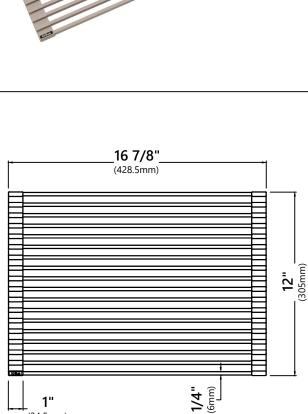
Features

- Roll-up over-the-sink drying rack
- Stainless steel construction with non-slip silicone coating
- Rolls up into a compact cylinder for storage
- Dishwasher safe
- Heat-safe up to 400° F
- Holds up to 85 lbs
- BPA-free and FDA-approved
- For Use with KFR4-33, KGF1-30, KGF1-33, KGF2-30, KGF2-33, KWF210-30, KWF210-33, KWF210-36, KWF410-30, KWF410-33, KWF410-36, KWT310-30, KWT310-33, KWT311-25, KWU110-27, KWU110-30, KWU110-32, KWU111-17, KWU111-23, KWU112-33, KWU120-45 and KWU210-57 kitchen sinks

Available Colors

- Black
- Brown
- Dark Blue
- Dark Grey
- Light Grey
- Aqua
- Green
- Red
- Yellow

Warranty







KBG-UN1-32

Stainless Steel Kitchen Sink Bottom Grid

Grid Dimensions

Overall Dimensions: 29 5/8" x 15 5/8" x 7/8"

Features

- Commercial grade stainless steel construction
- For Use with the KWU110-32 and KWU110-32/PGM kitchen sinks
- Protects bottom of sink from daily wear and tear
- Rubber feet provide additional protection

