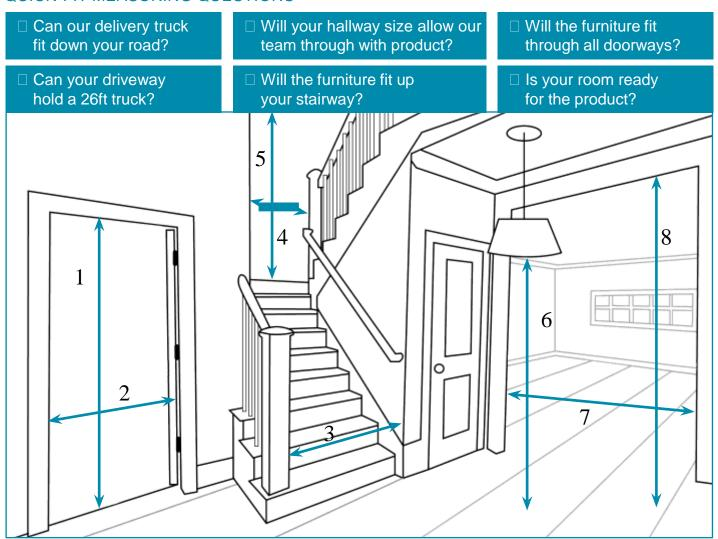
Measuring for Your Delivery

At Simon Li, we want to ensure your new furniture is delivered successfully. This guide provides important measurement and obstruction information you should consider before you purchase your furniture and have it delivered.

QUICK-FIT MEASURING QUESTIONS



- Exterior/Front doorway height
- Exterior/Front doorway width & clearance to opposite wall
- 3 Stairwell overhang/ceiling height
- 4 Staircase corner width* & clearance to opposite wall upstairs *if your stairs curve
- Staircase width
- 6 Low-hanging light fixtures
- Interior doorway width& clearance to opposite wall
- 8 Interior doorway height

For apartment buildings or homes with elevators, it is important to measure the elevator interior height, elevator opening and opposite wall distance.

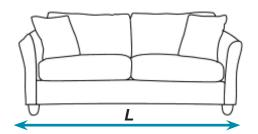
Measuring for Your Delivery

HOW WE MEASURE YOUR FURNITURE

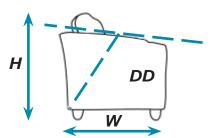
We measure your furniture by length, width and height as seen below to determine how much floor and wall space your new furniture will occupy.

MEASURING FOR YOUR DELIVERY

Measure the diagonal depth and width of the furniture as seen below to determine if it will fit through your home's entryways.



Sofa length L must be less than entryway dimension 1, stairway dimensions 5, 4 & 3 and all interior doorway 7 or 8.



Sofa diagonal depth **DD** must be less than the entryway dimension **2**, stairway dimensions **5**, **4** & **3** and all interior doorways **7** or **8**.

PREPARING FOR YOUR DELIVERY

Before purchasing your new furniture, note all important measurements and obstructions so you can ensure a successful delivery.

Before our delivery team	arrives, prepare your nome by doing the following:	
(Please be aware that our o	elivery team is unable to make these or other preparations for you.))

□ Secure low-hanging light fixtures	Remove pictures or art	Set rugs in place
 Remove doors if necessary 	Put pets in another room	Move other furniture

During delivery, please inspect your furniture thoroughly and report any damage to our delivery team so we can resolve the issue promptly. Please note: we will not hoist furniture or remove windows.

YOUR MEASUREMENTS

ex. Front Doo	r 38"w	80"h			

 $This \ \ is \ \ a \ measuring \ reference \ guide. \ \ Please \ contact \ us \ \ at \ 800-851-2290 \ or \ email \ at \ \underline{simonli-support@custassistance.com} \ for \ further \ assistance.$

